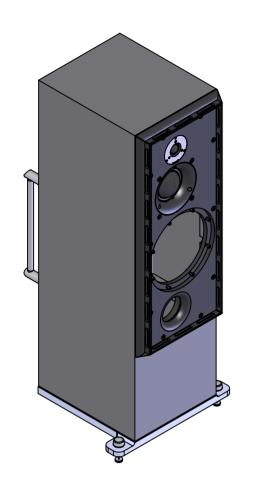
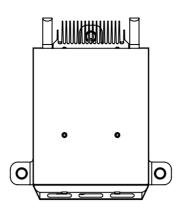
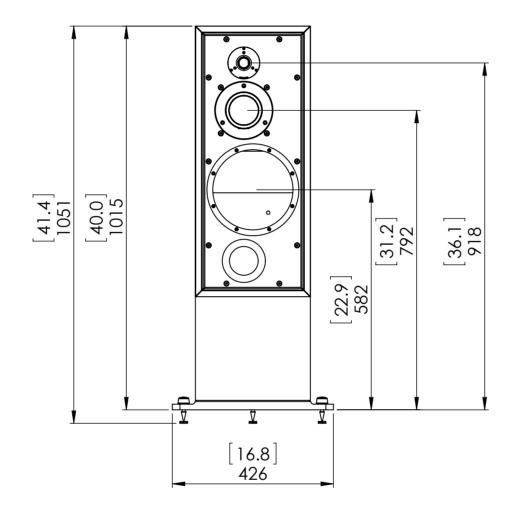
DO NOT SCALE - IF IN DOUBT ASK!

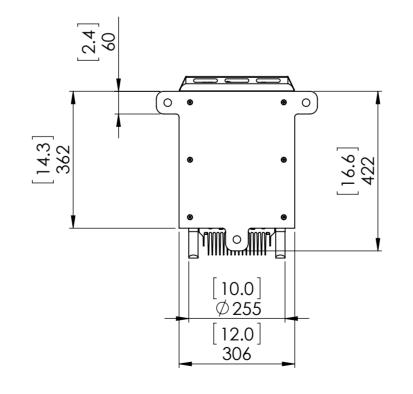
STRICTLY PRIVATE AND CONFIDENTIAL - ADDRESSEE ONLY



BASS DRIVER & GRILL CLOTH NOT SHOWN.







A 15-04-16 *** *** NEW DRAWING - SOLIDWORKS

REV DATE DRAWN CHK'D APPV'D MODIFICATION



→ <</p>

to LoudspeakerTechnology Ltd.

THIRD ANGLE PROJECTION

PROJECT REV A DWG NO.

SCM50ASL ANNIVERSARY

[12.7] 324

[15.7] 400

[18.9]

WEIGHT TOLERANCES UNLESS OTHERWISE STATED MACHINED DIMENSIONS SHEET METAL DIMENSIONS

INTERNAL EXTERNAL SCALE PAPER TWO DECIMAL PLACES: +/- 0.10MM 15 TO 100 : +0.35 -0.35 OVER 100 : +0.50 ANGULAR: +/- 0.50DEG -0.50 ALL DIMENSIONS IN MILLIMETRES U.O.S. - REMOVE SHARP EDGES SHEET 1 OF 1

REMOVE ALL BURRS & SHARP EDGES (BREAK ALL EDGES - MAX 0.2 RAD) PLEASE PACK & HANDLE TO AVOID ANY

DENTS, BRUISING & SCRATCHES

THIS IS A COSMETIC PART
THERE MUST BE NO VISIBLE MACHINING MARKS